









Tasteful design, combined with a unique combination of style, value and preferred amenities make travel in the Sunseeker comfortable and loads of fun. Sunseeker's unique split level design provides maximum headroom in the living area, while still offering pass-through storage on every floorplan. Plus, all Sunseekers are "Certified Green" by TRA Certification.

LE TOP FEATURES

- Crowned fiberglass roof
- Two cab-over windows
- Heated enclosed tanks (N/A 2250SLE, 2550DSLE)
- 40" 12V LED TV
- Integrated step
- Two large storage drawers in dinette
- Black-out roller shades
- 2" Thick gel coat sidewalls with lightweight composite waterproof material
- Upgraded stainless steel appliances with 1.3 cu. ft. convection microwave
- 10.7 Cu. Ft. 12V refrigerator
- High pressure oxygen infused shower head
- Side view and back-up cameras
- Enclosed dump station
- Maxx Air multi-speed power fan with cover
- Optional solar powered 12V charging system (Additional panels can be easily added)







3010DS shown with Black Diamond Walnut cabinetry and Platinum decor.



CLASSIC TOP FEATURES

- Lane detection warning system
- 7' Ceiling height
- Crowned fiberglass roof
- Trekker cap option with built-in entertainment center and storage IPO overhead bunk
- 2" Thick gel coat sidewalls with lightweight composite waterproof material
- FR upgraded premium suspension system includes Bilstein shocks, Firestone Ride-Rite™ air springs and Hellwig sway bar
- Heated enclosed tanks
- Water filtration system
- Electric awning with LED lights
- Valve extensions for rear tires
- 7,500 Lb. tow rating (Ford only)
- Two cab-over windows (Bunk area)
- Upgraded stainless steel appliances with 1.3 cu. ft. convection microwave
- 10.7 Cu. Ft. 12V refrigerator
- 40" 12V LED TV
- Standard side view and back-up cameras
- Slide out awning toppers
- Surround sound with exterior speakers
- CarPlay/Android Play Sony® stereo
- Maxx Air multi-speed power fan with cover
- Solar prep
- Optional solar powered 12V charging system (Additional panels can be easily added)

Classic shown with seamless front cap for enhanced aerodynamics and two large overhead bunk windows for pass-through ventilation.



CLASSIC PREMIUM CAMPING PACKAGE

Every Classic model includes this package.

- FR Premium Suspension Package (N/A Chevy)
- Lane detection monitoring system
- Undermount 1.3 cu. ft. stainless steel convection microwave
- 10.7 Cu. ft. 12V refrigerator
- Heated remote exterior mirrors
- Back-up camera/side view cameras with monitor
- Sony in-dash CarPlay/Android Play stereo
- In-house entertainment center with outside speakers
- 12V bedroom TV
- Slide room toppers
- Ultra leather driver/passenger seating (N/A Chevy)
- LP Quick connect



2440DS the optional Trekker cap includes a storage-friendly entertainment center. Shown in Vermont Oak with Stone decor.



ENJOY MORE



2440DS spacious rear bath with a glass door and integrated shelving in the shower surround, plus exceptional closet storage.

Classic shown with Indigo full body paint and the low profile, seamless Trekker cap for aerodynamic styling and improved fuel economy.

SAFE, COMFORTABLE DRIVING FEATURES

LANE DETECTION WARNING SYSTEM

(N/A on LE and Transit models)

- NEW Voyager® VBSD1 Blind Spot Detection System
- Specifically engineered to enhance Class C motorhome safety
- Visual and audible alerts warn drivers of obstacles not visible in the rear view mirror
- Uses radar detecting sensors on the rear corners of the motorhome that communicate with LED beacons in the cab
- Beacons remain lit until the blind spot is clear
- Beacon flashes with an audible alert when turn signal is engaged

FR UPGRADED PREMIUM SUSPENSION SYSTEM

Includes Bilstein® Shocks, Hellwig RV Sway Bars and Firestone Ride-Rite Air Springs Available on Classic models, built on Ford E-450

(N/A on MBS, Transit, LE and Chevy)



- Monotube gas pressure shock absorbers virtually eliminate excessive sway and bounce
- Tested and tuned for your specific motorhome, for a safe and enjoyable ride
- Improved handling and consistent performance
- 228% Larger piston creates greater sensitivity and tighter vehicle control
- Lifetime warranty



Hellwig RV Sway Bar Advantages

- Increase driving stability at highway speeds and reduce the effects of crosswind
- Improve traction and cornering abilities for safer driving
- No more white knuckle driving
- Most effective handling upgrade available for RVs
- Lifetime warranty

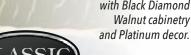
Firestone Ride-Rite Advantages

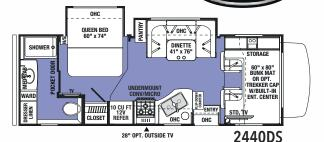
 Adjustable air springs provide an improved ride, and a better way to balance loads





3010DS shown with Black Diamond Walnut cabinetry



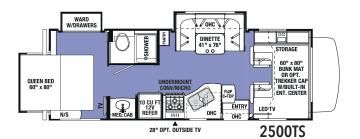


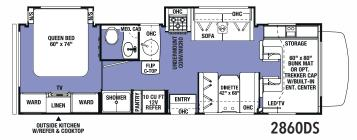
OPTIONS

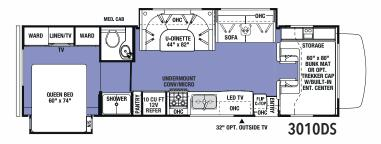


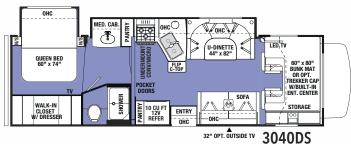
12V POWER THEATER SEATING

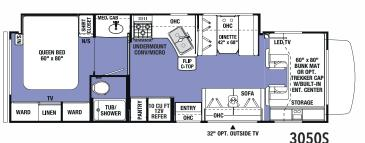


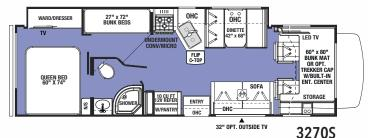












2860DS Shown with outside kitchen, including an electric induction cooktop. GVWR (Gross Vehicle Weight Rating) - is the maximum permissible weight of the unit

when fully loaded. It includes all weights, inclusive of all fluids, occupants, cargo, optional equipment and accessories. For safety and product performance do NOT exceed the GVWR. GCWR (Gross Combined Weight Rating)- Is the maximum permissible loaded weight of your motor home and any towed trailer or towed vehicle. Actual GCWR of this vehicle may be limited by the sum of the GVWR and the installed hitch receiver maximum capacity rating; see hitch rating label for detail.

GAWR (Gross Axle Weight Rating) - is the maximum permissible weight, including cargo, fluids, optional equipment and accessories that can be safely supported by each axle. UVW (Unloaded Vehicle Weight)* - is the typical weight of the unit as manufactured at the factory. It includes all weight at the unit's axle(s), including full fuel, all fluids and LP Gas. The UVW does not include cargo, fresh potable water, additional optional equipment or dealer installed accessories.

*Estimated Average based on standard build optional equipment.

CCC (Cargo Carrying Capacity)** - is the amount of weight available for fresh potable water, cargo, passengers, additional optional equipment and accessories. CCC is equal to GVWR minus UVW. Available CCC should accommodate fresh potable water (8.3 lbs per gallon). Before filling the fresh water tank, empty the black and gray tanks to provide for

**Estimated average based on standard build optional equipment.

Each Forest River RV is weighed at the manufacturing facility prior to shipping. A label identifying the unloaded vehicle weight of the actual unit and the cargo carrying capacity is applied to every Forest River RV prior to leaving our facilities. The load capacity of your unit is designated by weight, not by volume, so you cannot necessarily use all available space when loading your unit. Actual towing capacity is dependent upon your particular loading and towing circumstances, which includes the GVWR, GAWR and GCWR as well as adequate trailer brakes. Please refer to the Operator's Manual of your vehicle for further towing information.

PAINT OPTIONS

STANDARD Exterior graphics

INDIGO Full body paint

ALMOND Full body paint







FORD • CHEVY CLASSIC	2440DS	2500TS	2860DS	3010DS	3040DS	3050S	3270S
Wheelbase	182"	182" • 183"	202" • 203"	220"	220"	220"	220"
GVWR	14500	14500 • 14200	14500 • 14200	14500	14500	14500	14500
GAWRR	9600	9600 • 9600	9600 • 9600	9600	9600	9600	9600
GAWRF	5000	5000 • 4600	5000 • 4600	5000	5000	5000	5000
UVW	11690	11873 • 11910	12500 • 12550	12780	12930	12910	12917
GCWR	22000	22000 • 20000	22000 • 20000	22000	22000	22000	22000
CCC	2810	2627 • 2290	2000 • 1650	1720	1570	1590	1583
Fuel Capacity (Gal.)	55	55 ● 57	55 ● 57	55	55	55	55
Hitch Rating/Tongue Weight	7500/500	7500/500 • 5000/500	7500/500 • 5000/500	7500/500	7500/500	7500/500	7500/500
Length - Bumper To Bumper	27'-1"	27'-1" • 27'-7"	30'-9" • 31'-3"	32′-3″	32'-3"	31′-11″	31' - 11"
Exterior Height With A/C	11′-3″	11′-3″	11′-3″	11′-3″	11′-3″	11′-3″	11′-3″
Exterior Width	101"	101"	101"	101"	101"	101"	101″
Interior Width	95.5"	95.5"	95.5"	95.5"	95.5"	95.5"	95.5"
Interior Height Front/Rear	84"/77"	84"/77"	84"/77"	84"/77"	84"/77"	84"/77"	84"/77"
Fresh/Grey/Black Water (Gal.)	44/39/39	44/39/39	44/39/39	44/39/39	44/39/39	44/39/39	44/39/39
L.P. Capacity (Gal.)	9.8	9.8	9.8	9.8	9.8	9.8	9.8
Awning Length	18′	18′	14′	15' - 6"	16′	18′	16′
Water Heater (Gal.)	6	6	6	6	6	6	6
Exterior Storage (Cu. Ft.)	50	50	62.5	101.7	78	81.8	81.8

CABINETRY

VERMONT OAK

BLACK DIAMOND WALNUT

DECOR

STONE






PLATINUM



SLATE



ENHANCE YOUR COOL

OPTIONAL DUAL AIR CONDITIONING SYSTEM

(Available on 2860DS, 3010DS, 3040DS, 3050S, 3270S)

Power shedding system allows smooth operation on a 30 AMP service



NOW PREWIRED FOR SOLAR ON THE SIDE*

POWERFUL SOLAR CHARGING KIT

- Freedom to explore off-grid locations
- High-efficiency monocrystalline solar panel
- Expandable up to 500 watts
- Low-profile panel, invisible from the road

DIGITAL SOLAR CONTROLLER

- Produces more charging power
- Displays solar charge and battery capacity

SOLAR ON THE SIDE PORT

• Pre-wired for a portable solar kit. Simply plug in an 80 or 120-watt portable solar kit!



Go Power!

SOLAR ON THE SIDE™ solar connection



WHY GO SOLAR?



SAVINGS Extends battery life by 50%



ZERO FUEL No generator required to run



QUIET Alternative to generators



RENEWABLE and safe power

Optional SOLAR ON BOARD upgrade is available



Large panoramic windows with black-out shades for plenty of fresh air and natural light.



12V 4-Port USB charging station (Living room/bedroom, N/A LE)



Cordless charging plate



10.7 Cu.Ft. 12V Refrigerator



LED lights generate almost no heat compared to incandescent lights and use substantially less power.



Winterizing tube provides easy access for quick maintenance includes bypass valve.



Sunseeker is equipped with a residential mattress for a good night's sleep.



Outside speakers

This compact unit filters water for the entire coach, eliminating unwanted contaminants and odors, ensuring safe drinking water for you and your family. (N/A LE)



Optional exterior entertainment center (NA LE and Transit)



Sunseeker is appointed with rich residential style hardwood cabinetry with ball bearing



Two batteries in a single housing for easy access. (One battery LE and Transit)



This Winegard HD digitally amplified antenna enhances reception.



High pressure, oxygen infused shower head conserves water, energy and tank life.



Optional 12V power theater seating with adjustable foot rests (Classic only).



Durable, easy to clean (R-18) crowned fiberglass roof sheds water and doesn't cause black streaks like a rubber roof.



Sunseeker's entry step is integrated into the sidewall. No more slippery, or damaged power steps. (N/A MBS)



Maxx Air multi-speed power fan recirculates air throughout the entire coach.



ATWOOD WATER HEATER

TRADITIONAL WATER HEATER

Atwood 18 GPH water heaters (6 gallon tank) out perform traditional 10 and 12 gallon tank water heaters. They're also 50% lighter and have no anode rod to replace.

Progressive Dynamics patented 4-stage Charge Wizard® converter system has been shown to increase battery life by 2 to 3 times or more.

It constantly monitors battery usage and voltage. then selects one of four operating modes to properly charge and maintain the battery. Boost, Normal, Storage and Equalization.



Heated/enclosed holding tanks use warm air from the furnace to protect tanks and valves. (N/A 2250SLE, 2550DSLE, MBS and Transit)



Comfortable sofa with a drink tray converts to a convenient sleeping area.





The Sony touch screen in-dash stereo system pairs up with your smart phone for access to Apple CarPlay/Android Play GPS and other applications. (N/A on LE, MBS and Transit)



This multimedia entertainment system features AM/FM/, Bluetooth, plus outside speaker control.





(Ford E450)



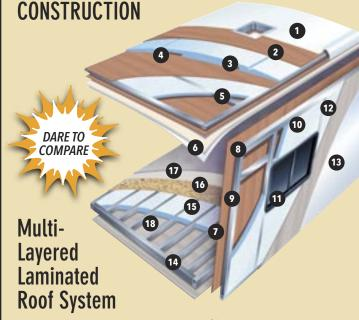
This holding tank vent cap eliminates odors and gases from the holding tanks and exhausts them out the roof, without the use of costly chemicals.



All models include Atwood ducts for high performance air flow throughout the coach and front cabover.



Extend and retract the power awning with LED lights at just the push of a button. Both arms are adjustable to get just the right angle.



- 1. Crowned Fiberglass Roof
- 2. Lauan Decking
- Block Foam Insulation
- 4. A/C Ducts
- **5.** Tubular Aluminum Framing
- 6. Interior Ceiling Material

Vacuum-Bond Laminated Sidewalls

- 7. Decorative Interior Wall Board
- 8. Tubular Aluminum Framing
- 9. FGS Metal Backers
- **10.** Block Foam Insulation
- **11.** Opening Framed In Aluminum
- 12. Lightweight Composite Waterproof Material
- 13. Gelcoat Fiberglass Exterior

Vacuum-Bond Laminated Floor System

- 14. Fiberglass Bottom Board
- **15.** Block Foam Insulation
- **16.** Seamless Floor Decking
- 17. Resilient Shaw Floors Throughout
- **18.** Aluminum Framing

SUNSEEKER VS. THE COMPETITION



2" Wall with Block Foam

and SuperLite (R-10)





SUPER LITE WALLS

All models use SuperLite composite instead of a wood substrate on the sidewalls. It is lightweight, formaldehyde free and is not affected by moisture.



INTERACTIVE MOBILE MANUALS

Download our mobile app or visit our dynamic online manual to enhance your ownership experience. These interactive options provide incredible ease and insight into use, maintenance and enjoyment of your Sunseeker product. Ranging from "How-To" videos,

pictures and illustrations of various components, systems and features, to fully searchable content and downloadable PDFs for individual component owner's manuals, answers are always just a click away. View the online manual at www.forestriverinc.com/ownersmanuals, or download our FREE app from

STANDARD FEATURES & OPTIONS

WARRANTY	LE	CL	MBS	TS
12 Months/12,000 mile basic limited warranty	S	S	S	S
Chassis warranty (see owners manual)				
SYSTEMS	LE	CL	MBS	TS
Battery disconnect			S	S
Water heater bypass		S	S	S
(2) Deep cycle coach batteries (1 battery in LE and Transit)		S	S	S
"Easy Access" battery in step-well		S	S	S
30 Amp service with power cord	S	S	S	S
60 Amp Progressive Dynamics converter	S	S	S	S
6 Gallon DSI gas/electric water heater	S	S	S	-
30,000 BTU furnace	S	S	S	_
Truma Combi water heater/furnace		-	-	S
Emergency start switch		S	-	S
Satellite/cable connection	S	S	S	S
13,500 BTU ceiling ducted roof air	S	S	S	S
Optional dual A/C with power shedding system	_	0	-	_
4.0 KW Onan Microquiet generator	S	S	-	
3.6 KW Onan LP generator (diesel generator option available)	_	-	S	
2.5 KW Onan LP generator (only available on diesel model)	_	_	_	S
2.8 KW Onan Gas generator (only available on gasoline model)	_	_	-	S
Automatic generator transfer switch	_	S	S	S
FR Upgraded suspension system		S	_	_
Water filtration system	_	S	S	S
Heated, enclosed holding tanks and valves (N/A 2250SLE, 2550DSLE)	S	S	_	
	0	0	S	0
Arctic Package (12V tank heaters)	0	0	0	
15K BTU A/C with heat pump				_
<u> </u>			-	_
CO ₂ , LP and smoke detector	S	S	S	S
CO ₂ , LP and smoke detector Winegard digital antenna	S	S	S	S
CO ₂ , LP and smoke detector Winegard digital antenna Solar powered 12V charging system	S S O	S S O	S S O	S -
CO ₂ , LP and smoke detector Winegard digital antenna Solar powered 12V charging system EXTERIOR	S S O LE	S S O CL	S	
CO ₂ , LP and smoke detector Winegard digital antenna Solar powered 12V charging system EXTERIOR 2" Aluminum framed laminated sidewalls	S S O	S S O	S S O MBS	S - TS -
CO ₂ , LP and smoke detector Winegard digital antenna Solar powered 12V charging system EXTERIOR 2" Aluminum framed laminated sidewalls 1.5" Aluminum framed laminated sidewalls	S S O LE S -	\$ \$ 0 CL \$	S S O MBS - S	S -
CO ₂ , LP and smoke detector Winegard digital antenna Solar powered 12V charging system EXTERIOR 2" Aluminum framed laminated sidewalls 1.5" Aluminum framed laminated sidewalls Superlite composite substrate	\$ S O LE S - S	S S O CL S - S	S S O MBS - S S	S - TS - S -
CO ₂ , LP and smoke detector Winegard digital antenna Solar powered 12V charging system EXTERIOR 2" Aluminum framed laminated sidewalls 1.5" Aluminum framed laminated sidewalls Superlite composite substrate Gel Coat exterior fiberglass	\$ S O LE S - S S	\$ S O CL S - S S	S S O MBS - S S S S	S - S - S
CO ₂ , LP and smoke detector Winegard digital antenna Solar powered 12V charging system EXTERIOR 2" Aluminum framed laminated sidewalls 1.5" Aluminum framed laminated sidewalls Superlite composite substrate Gel Coat exterior fiberglass Block foam insulation	\$ S O LE S - S S S	\$ S O CL S - S S S	S S O MBS - S S S S S	S - S S
CO ₂ , LP and smoke detector Winegard digital antenna Solar powered 12V charging system EXTERIOR 2" Aluminum framed laminated sidewalls 1.5" Aluminum framed laminated sidewalls Superlite composite substrate Gel Coat exterior fiberglass Block foam insulation Power patio awning with LED light strip	S S O LE S - S S S S S	\$ S S S S S	S S O MBS - S S S S S S	S - TS - S S S
CO ₂ , LP and smoke detector Winegard digital antenna Solar powered 12V charging system EXTERIOR 2" Aluminum framed laminated sidewalls 1.5" Aluminum framed laminated sidewalls Superlite composite substrate Gel Coat exterior fiberglass Block foam insulation Power patio awning with LED light strip Slide-out awnings	S S S S S S	S S S S S S	S S O MBS - S S S S S S S S S	S - TS - S S S S S
CO2, LP and smoke detector Winegard digital antenna Solar powered 12V charging system EXTERIOR 2" Aluminum framed laminated sidewalls 1.5" Aluminum framed laminated sidewalls Superlite composite substrate Gel Coat exterior fiberglass Block foam insulation Power patio awning with LED light strip Slide-out awnings Fiberglass roof	S S S S S S S	S S O CL S S S S S S S S S S	S S O MBS - S S S S S S S S S S S S S S S S S S	S - TS - S S S S S S
CO2, LP and smoke detector Winegard digital antenna Solar powered 12V charging system EXTERIOR 2" Aluminum framed laminated sidewalls 1.5" Aluminum framed laminated sidewalls Superlite composite substrate Gel Coat exterior fiberglass Block foam insulation Power patio awning with LED light strip Slide-out awnings Fiberglass roof One-piece fiberglass front cap	\$ \$ \$ \$ 0 LEE \$ \$ \$ \$ \$ \$ \$ \$ \$ \$ \$ \$ \$ \$ \$ \$ \$ \$	\$ S S S S S S S S S S S S S S S S S S S	S S O MBS - S S S S S S S S S S S S S S S S S S	S - TS - S S S S S S S
CO2, LP and smoke detector Winegard digital antenna Solar powered 12V charging system EXTERIOR 2" Aluminum framed laminated sidewalls 1.5" Aluminum framed laminated sidewalls Superlite composite substrate Gel Coat exterior fiberglass Block foam insulation Power patio awning with LED light strip Slide-out awnings Fiberglass roof One-piece fiberglass front cap LED exterior lights	S S S S S S S	S S S S S S S S S S S S S S S S S S S	S S S S S S S S S S S S S S S S S S S	S - TS - S S S S S S S S
CO2, LP and smoke detector Winegard digital antenna Solar powered 12V charging system EXTERIOR 2" Aluminum framed laminated sidewalls 1.5" Aluminum framed laminated sidewalls Superlite composite substrate Gel Coat exterior fiberglass Block foam insulation Power patio awning with LED light strip Slide-out awnings Fiberglass roof	\$ \$ \$ \$ 0 LEE \$ \$ \$ \$ \$ \$ \$ \$ \$ \$ \$ \$ \$ \$ \$ \$ \$ \$	S S S S S S S S S S S S S S S S S S S	\$ \$ \$ 0 MBS - \$ \$ \$ \$ \$ \$ \$ \$ \$ \$ \$ \$ \$ \$ \$ \$ \$ \$	S - TS - S S S S S S S
CO2, LP and smoke detector Winegard digital antenna Solar powered 12V charging system EXTERIOR 2" Aluminum framed laminated sidewalls 1.5" Aluminum framed laminated sidewalls Superlite composite substrate Gel Coat exterior fiberglass Block foam insulation Power patio awning with LED light strip Slide-out awnings Fiberglass roof One-piece fiberglass front cap LED exterior lights Stainless steel wheel liners Valve stem extensions	\$ \$ \$ \$ \$ \$ \$ \$ \$ \$ \$ \$ \$ \$ \$ \$ \$ \$ \$	S S S S S S S S S S S S S S S S S S S	S S S S S S S S S S S S S S S S S S S	S - TS - S S S S S S S S
CO2, LP and smoke detector Winegard digital antenna Solar powered 12V charging system EXTERIOR 2" Aluminum framed laminated sidewalls 1.5" Aluminum framed laminated sidewalls Superlite composite substrate Gel Coat exterior fiberglass Block foam insulation Power patio awning with LED light strip Slide-out awnings Fiberglass roof One-piece fiberglass front cap LED exterior lights Stainless steel wheel liners Valve stem extensions	\$ \$ \$ \$ \$ \$ \$ \$ \$ \$ \$ \$ \$ \$ \$ \$ \$ \$ \$	S S S S S S S S S S S S S S S S S S S	\$ \$ \$ 0 MBS - \$ \$ \$ \$ \$ \$ \$ \$ \$ \$ \$ \$ \$ \$ \$ \$ \$ \$	S - TS - S S S S S S S S
CO2, LP and smoke detector Winegard digital antenna Solar powered 12V charging system EXTERIOR 2" Aluminum framed laminated sidewalls 1.5" Aluminum framed laminated sidewalls Superlite composite substrate Gel Coat exterior fiberglass Block foam insulation Power patio awning with LED light strip Slide-out awnings Fiberglass roof One-piece fiberglass front cap LED exterior lights Stainless steel wheel liners Valve stem extensions Roto-cast storage compartments	S S S S S S S S S S S S S S S S S S S	S S S S S S S S S S S S S S S S S S S	S S O MBS S S S S S S S S S S S S S S S S S	S - TS - S S S S S S S S S S S S S S S S
CO2, LP and smoke detector Winegard digital antenna Solar powered 12V charging system EXTERIOR 2" Aluminum framed laminated sidewalls 1.5" Aluminum framed laminated sidewalls Superlite composite substrate Gel Coat exterior fiberglass Block foam insulation Power patio awning with LED light strip Slide-out awnings Fiberglass roof One-piece fiberglass front cap LED exterior lights Stainless steel wheel liners Valve stem extensions Roto-cast storage compartments Driver side security light Aluminum running boards	S S S S S S S S S S S S S S S S S S S	S S S S S S S S S S S S S S S S S S S	S S S S S S S S S S S S S S S S S S S	S - TS - S S S S S S S S S S S S S S S S
CO2, LP and smoke detector Winegard digital antenna Solar powered 12V charging system EXTERIOR 2" Aluminum framed laminated sidewalls 1.5" Aluminum framed laminated sidewalls Superlite composite substrate Gel Coat exterior fiberglass Block foam insulation Power patio awning with LED light strip Slide-out awnings Fiberglass roof One-piece fiberglass front cap LED exterior lights Stainless steel wheel liners Valve stem extensions Roto-cast storage compartments Driver side security light Aluminum running boards	S S S S S S S S S S S S S S S S S S S	S S S S S S S S S S S S S S S S S S S	S S S S S S S S S S S S S S S S S S S	S - TS - S S S S S S S S S S S S S S S S
CO2, LP and smoke detector Winegard digital antenna Solar powered 12V charging system EXTERIOR 2" Aluminum framed laminated sidewalls 1.5" Aluminum framed laminated sidewalls Superlite composite substrate Gel Coat exterior fiberglass Block foam insulation Power patio awning with LED light strip Slide-out awnings Fiberglass roof One-piece fiberglass front cap LED exterior lights Stainless steel wheel liners Valve stem extensions Roto-cast storage compartments Driver side security light Aluminum running boards Fiberglass running boards	S S S S S S S S S S S S S S S S S S S	S S S S S S S S S S S S S S S S S S S	S S S S S S S S S S S S S S S S S S S	S - TS - S S S S S S S S - S S S S S S S
CO2, LP and smoke detector Winegard digital antenna Solar powered 12V charging system EXTERIOR 2" Aluminum framed laminated sidewalls 1.5" Aluminum framed laminated sidewalls Superlite composite substrate Gel Coat exterior fiberglass Block foam insulation Power patio awning with LED light strip Slide-out awnings Fiberglass roof One-piece fiberglass front cap LED exterior lights Stainless steel wheel liners Valve stem extensions Roto-cast storage compartments Driver side security light Aluminum running boards Fiberglass running boards Fiberglass running boards 110V, GFI protected exterior receptacle	S S S S S S S S S S S S S S S S S S S	S S S S S S S S S S S S S S S S S S S	S S S S S S S S S S S S S S S S S S S	S - TS S S S S S S S S S S S S S S S S S
CO2, LP and smoke detector Winegard digital antenna Solar powered 12V charging system EXTERIOR 2" Aluminum framed laminated sidewalls 1.5" Aluminum framed laminated sidewalls Superlite composite substrate Gel Coat exterior fiberglass Block foam insulation Power patio awning with LED light strip Slide-out awnings Fiberglass roof One-piece fiberglass front cap LED exterior lights Stainless steel wheel liners Valve stem extensions Roto-cast storage compartments Driver side security light Aluminum running boards Fiberglass running boards Fiberglass running boards 110V, GFI protected exterior receptacle	S S S S S S S S S S S S S S S S S S S	S S S S S S S S S S S S S S S S S S S	S S S S S S S S S S S S S S S S S S S	S - TS - S S S S S S S S S S S S S S S S
CO2, LP and smoke detector Winegard digital antenna Solar powered 12V charging system EXTERIOR 2" Aluminum framed laminated sidewalls 1.5" Aluminum framed laminated sidewalls Superlite composite substrate Gel Coat exterior fiberglass Block foam insulation Power patio awning with LED light strip Slide-out awnings Fiberglass roof One-piece fiberglass front cap LED exterior lights Stainless steel wheel liners Valve stem extensions Roto-cast storage compartments Driver side security light Aluminum running boards Fiberglass running boards Fiberglass running boards 110V, GFI protected exterior receptacle Tinted sliding windows	S S S S S S S S S S S S S S S S S S S	S S S S S S S S S S S S S S S S S S S	S S S S S S S S S S S S S S S S S S S	S - TS - S S S S S S S S S S S S S S S S
CO2, LP and smoke detector Winegard digital antenna Solar powered 12V charging system EXTERIOR 2" Aluminum framed laminated sidewalls 1.5" Aluminum framed laminated sidewalls Superlite composite substrate Gel Coat exterior fiberglass Block foam insulation Power patio awning with LED light strip Slide-out awnings Fiberglass roof One-piece fiberglass front cap LED exterior lights Stainless steel wheel liners Valve stem extensions Roto-cast storage compartments Driver side security light Aluminum running boards Fiberglass running boards Fiberglass running boards 110V, GFI protected exterior receptacle Tinted sliding windows Tinted frameless windows	S S S S S S S S S S S S S S S S S S S	S S S S S S S S S S S S S S S S S S S	S S S S S S S S S S S S S S S S S S S	S - TS - S S S S S S S S S S S S S S S S
CO2, LP and smoke detector Winegard digital antenna Solar powered 12V charging system EXTERIOR 2" Aluminum framed laminated sidewalls 1.5" Aluminum framed laminated sidewalls Superlite composite substrate Gel Coat exterior fiberglass Block foam insulation Power patio awning with LED light strip Slide-out awnings Fiberglass roof One-piece fiberglass front cap LED exterior lights Stainless steel wheel liners Valve stem extensions Roto-cast storage compartments Driver side security light Aluminum running boards Fiberglass running boards Fiberglass running boards 110V, GFI protected exterior receptacle Tinted sliding windows Tinted frameless windows Heated, remote exterior mirrors	S S S S S S S S S S S S S S S S S S S	S S S S S S S S S S S S S S S S S S S	S S S S S S S S S S S S S S S S S S S	S - TS - S S S S S S S S S S S S S S S S

O: OPTION • S: STAND	LE	CL.		TS
Spare tire		S	-	S
Roof ladder	S	<u>S</u>	_ S	
Integrated entry step	S	S	-	 S
Power entry step with motion sensor light	_	_	_ S	3
			3	_
Automatic leveling system (4-point) (N/A on Chevy 2500TS only)	0	0	-	_
Stabilizer jacks (2-point)	-	-	S	-
LP quick connect		S	S	S
Full body paint		0	0	0
Outside shower	-	S	S	S
Outside 12V LED TV (See floorplans)	-	0	0	_
Black tank flush	S	S	S	S
CAB AREA	LE	CL	MBS	TS
7" Touch screen radio with USB and Bluetooth	S	S	S	-
Cab area privacy curtain	S	S	-	S
Magnetic privacy shades	-	-	S	-
Ultra leather driver and passenger seats (N/A Chevy)	-	S	-	S
Power leather swivel driver and passenger seats	-	-	S	-
Power windows and door locks	S	S	S	S
Keyless entry (N/A Chevy)	S	S	S	S
Color back-up camera	S	S	S	S
Side view cameras	S	S	S	S
Swivel driver seat (N/A Chevy, Power)	_	0	S	-
Power driver seat (N/A Chevy)	_	0	S	-
Swivel passenger seat (N/A Chevy)	_	0	S	_
KITCHEN	LE	CL	MBS	TS
Recessed 3-burner range with flush glass cover	S	S	S	-
Stainless steel appliances	S	S	S	-
Convection microwave	S	S	S	S
10.7 Cu. ft. 12V refrigerator	S	S	S	_
Sink covers	_	S	S	S
5.3 Cu. ft. lightweight LP/Electric 110V Refrigerator	_	_	-	S
Full extension ball bearing drawer guides	S	S	S	S
		_	-	
Flip-up countertop extension	S	S	S	_
Flip-up countertop extension	S	S CL	S MBS	- TS
BATHROOM	LE	CL	MBS	TS
BATHROOM Lightweight composite toilet	LE	CL S	MBS S	- TS S
BATHROOM Lightweight composite toilet Glass shower door	S -	CL	MBS S	
BATHROOM Lightweight composite toilet Glass shower door Lightweight Arcadia shower door	S - S	S S	MBS S - S	S -
BATHROOM Lightweight composite toilet Glass shower door Lightweight Arcadia shower door Towel bar, tissue, toothbrush and soap holder	S - S -	CL S S -	MBS S - S S	S - - S
Lightweight composite toilet Glass shower door Lightweight Arcadia shower door Towel bar, tissue, toothbrush and soap holder Electric roof fan	S - S - S	S S - S S	S S S S	S S S
BATHROOM Lightweight composite toilet Glass shower door Lightweight Arcadia shower door Towel bar, tissue, toothbrush and soap holder Electric roof fan Shower head with flexible extension	S - S S	S S S S S	MBS S - S S S S	S S S S
BATHROOM Lightweight composite toilet Glass shower door Lightweight Arcadia shower door Towel bar, tissue, toothbrush and soap holder Electric roof fan Shower head with flexible extension Motion sensor light	S - S S S	CL S S S S S	S S S S S S S S S S	S S S S S
BATHROOM Lightweight composite toilet Glass shower door Lightweight Arcadia shower door Towel bar, tissue, toothbrush and soap holder Electric roof fan Shower head with flexible extension Motion sensor light Shower skylight	S - S S S S	S S S S S S	MBS	S S S S S S
BATHROOM Lightweight composite toilet Glass shower door Lightweight Arcadia shower door Towel bar, tissue, toothbrush and soap holder Electric roof fan Shower head with flexible extension Motion sensor light Shower skylight BEDROOM	LE S - S	S S S S CL	S S S S S S S S S MBS	S S S S S TS
BATHROOM Lightweight composite toilet Glass shower door Lightweight Arcadia shower door Towel bar, tissue, toothbrush and soap holder Electric roof fan Shower head with flexible extension Motion sensor light Shower skylight BEDROOM Upgraded memory foam mattress	LE S - S	CL S S S S S CL S	S S S S S S S S S S	S S S S S S S S S S S S S S S S S S
BATHROOM Lightweight composite toilet Glass shower door Lightweight Arcadia shower door Towel bar, tissue, toothbrush and soap holder Electric roof fan Shower head with flexible extension Motion sensor light Shower skylight BEDROOM Upgraded memory foam mattress Bedspread (N/A TS2370)	LE S - S	CL	S S S S S S S S S S	S S S S S TS
BATHROOM Lightweight composite toilet Glass shower door Lightweight Arcadia shower door Towel bar, tissue, toothbrush and soap holder Electric roof fan Shower head with flexible extension Motion sensor light Shower skylight BEDROOM Upgraded memory foam mattress Bedspread (N/A TS2370) Black-out roller shades	LE S - S	CL S S S S S S S S S S S S S S S S S S S	MBS S S S S S S S S S	S S S S S S S S S S S S S S S S S S
BATHROOM Lightweight composite toilet Glass shower door Lightweight Arcadia shower door Towel bar, tissue, toothbrush and soap holder Electric roof fan Shower head with flexible extension Motion sensor light Shower skylight BEDROOM Upgraded memory foam mattress Bedspread (N/A TS2370) Black-out roller shades 12V Bedroom TV	S S S LE S S S S S S S S S S S S S S S S	CL	MBS S S S S S S S S S	S S S S S S S S S S S S S S S S S S S
BATHROOM Lightweight composite toilet Glass shower door Lightweight Arcadia shower door Towel bar, tissue, toothbrush and soap holder Electric roof fan Shower head with flexible extension Motion sensor light Shower skylight BEDROOM Upgraded memory foam mattress Bedspread (N/A TS2370) Black-out roller shades 12V Bedroom TV LIVING ROOM	LE S - S	CL S S S S S S CL S S S CL	MBS S S S S S S S S S	S S S S S S S S S S S S S S S S S S
BATHROOM Lightweight composite toilet Glass shower door Lightweight Arcadia shower door Towel bar, tissue, toothbrush and soap holder Electric roof fan Shower head with flexible extension Motion sensor light Shower skylight BEDROOM Upgraded memory foam mattress Bedspread (N/A TS2370) Black-out roller shades 12V Bedroom TV LIVING ROOM Dream dinette (N/A with U-shape dinettes)	S S S LE S S S S S S S S S S S S S S S S	CL	MBS S S S S S S S S S	S S S S S S S S S S S S S S S S S S S
BATHROOM Lightweight composite toilet Glass shower door Lightweight Arcadia shower door Towel bar, tissue, toothbrush and soap holder Electric roof fan Shower head with flexible extension Motion sensor light Shower skylight BEDROOM Upgraded memory foam mattress Bedspread (N/A TS2370) Black-out roller shades 12V Bedroom TV LIVING ROOM Dream dinette (N/A with U-shape dinettes) 12V LED flat panel adjustable side TV	LE S S S S S S LE S S S S LE S S S S S S	CL S S S S S CL S S S S S S S S S S S S	MBS S S S S S S S S S	S S S S S S S S S S S S S S S S S S
BATHROOM Lightweight composite toilet Glass shower door Lightweight Arcadia shower door Towel bar, tissue, toothbrush and soap holder Electric roof fan Shower head with flexible extension Motion sensor light Shower skylight BEDROOM Upgraded memory foam mattress Bedspread (N/A TS2370) Black-out roller shades 12V Bedroom TV LIVING ROOM Dream dinette (N/A with U-shape dinettes) 12V LED flat panel adjustable side TV Child seat head tethers in dinette	LE S S S S S S S S S S S S S S S S S	CL S S S S S S CL S S S S S S S S S S S	MBS S S S S S S S S S	S S S S S S S S S S S S S S S S S S
BATHROOM Lightweight composite toilet Glass shower door Lightweight Arcadia shower door Towel bar, tissue, toothbrush and soap holder Electric roof fan Shower head with flexible extension Motion sensor light Shower skylight BEDROOM Upgraded memory foam mattress Bedspread (N/A TS2370) Black-out roller shades 12V Bedroom TV LIVING ROOM Dream dinette (N/A with U-shape dinettes) 12V LED flat panel adjustable side TV	LE S S S S S S LE S S S S LE S S S S S S	CL S S S S S CL S S S S S S S S S S S S	MBS S S S S S S S S S	S S S S S S S S S S S S S S S S S S
BATHROOM Lightweight composite toilet Glass shower door Lightweight Arcadia shower door Towel bar, tissue, toothbrush and soap holder Electric roof fan Shower head with flexible extension Motion sensor light Shower skylight BEDROOM Upgraded memory foam mattress Bedspread (N/A TS2370) Black-out roller shades 12V Bedroom TV LIVING ROOM Dream dinette (N/A with U-shape dinettes) 12V LED flat panel adjustable side TV Child seat head tethers in dinette Maxx Air multi-speed power fan with cover LED lighting throughout	LE S	CL S S S S S CL S S S S S S S S S S S S	MBS S S S S S S S S S	S S S S S S S S S S S S S S S S S S
BATHROOM Lightweight composite toilet Glass shower door Lightweight Arcadia shower door Towel bar, tissue, toothbrush and soap holder Electric roof fan Shower head with flexible extension Motion sensor light Shower skylight BEDROOM Upgraded memory foam mattress Bedspread (N/A TS2370) Black-out roller shades 12V Bedroom TV LIVING ROOM Dream dinette (N/A with U-shape dinettes) 12V LED flat panel adjustable side TV Child seat head tethers in dinette Maxx Air multi-speed power fan with cover	LE S S S S LE S S S S S S S S S S S S S	CL S S S S S S S S S S S S S S S S S S S	MBS S S S S S S S S S	S S S S S S S S S S S S S S S S S S



PRE-DELIVERY INSPECTION FACILITY

20,000 square feet of quality assurance. The bare essentials for a premium product. This state-of-the-art facility gives immediate daily feedback to production for quality assurance in every unit built.



24/7 EMERGENCY **ROADSIDE ASSISTANCE** WITH VEHICLE PURCHASE*

TOWING JUMP-STARTS TIRE CHANGES FLUID DELIVERY LOCKOUT SERVICE

WINCH-OUT MOBILE MECHANIC **TECHNICAL** SUPPORT DEALER LOCATOR SERVICES





ᇽ a QR Reader on your smart phone to learn more about Forest Riv more about Forest River.



A Berkshire Hathaway company

All information contained in this brochure is believed to be accurate at the time of publication. However, during the model year, it may be necessary to make revisions and Forest River, Inc., reserves the right to make all such changes without notice, including prices, colors, materials, equipment and specifications as well as the addition of new models and the discontinuance of models shown in this brochure. Therefore, please consult with your Forest River dealer and confirm the existence of any materials, design or specifications that are material to your purchase decision.



©2019 Sunseeker - a Division of Forest River, Inc. - a Berkshire Hathaway Company 6/2020







914 CR 1 • Elkhart, In 46514 • 574.262.2212 • 800.445.2825

Your Local Sunseeker Dealer