

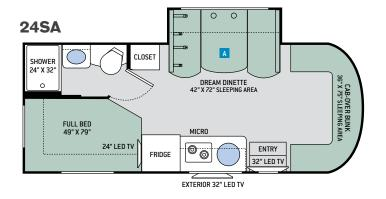
# Floor Plans

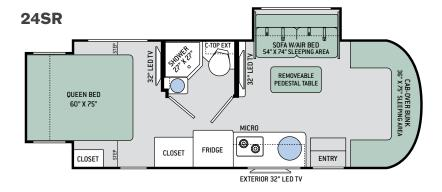
**24SS** 

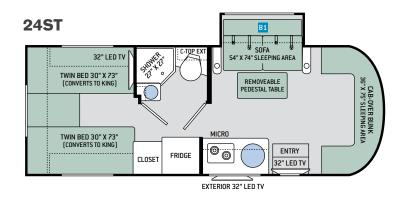
32" LED T\

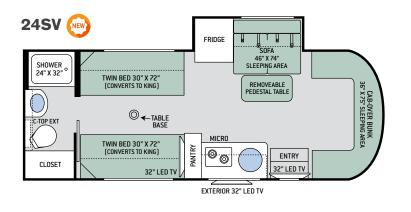
SHOWER

24" X 32"

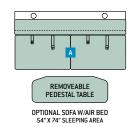


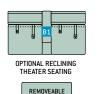


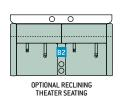




# **OPTIONS**







REMOVEABLE PEDESTAL TABLE

# Specifications

		24 <b>S</b> A	24SR	<b>24SS</b>	24ST	24SV
QUEEN BED 60" X 75"  CLOSET  DREAM DINETTE 42" X 70" SLEEPING AREA	Chassis	Mercedes-Benz Sprinter	Mercedes-Benz Sprinter	Mercedes-Benz Sprinter	Mercedes-Benz Sprinter	Mercedes-Benz Sprinter
	Gross Vehicle (GVWR)	11,030	11,030	11,030	11,030	11,030
	Gross Combined (GCWR)	15,250	15,250	15,250	15,250	15,250
	Wheel Base	170.3"	170.3"	170.3"	170.3"	170.3"
	Exterior Length (w/o ladder)	24'-3"	25'-1"	24'-7"	25'-6"	25'-6"
	Exterior Height (w/ AC)	10'-10"	10'-10"	10'-10"	10'-10"	10'-10"
	Exterior Width (w/o mirrors)	90"	90"	90"	90"	90"
DREAM DINETTE 42" X 70" SLEEPING AREA  27 SLEEPING AREA  SET THE BUILD STATE OF THE BUILD	Interior Height (living area)	80"	80"	80"	80"	80"
	Awning Size	14'-6"	11'	14'-6"	11'	11'
	Fuel (gal)	26.4	26.4	26.4	26.4	26.4
	LPG (lbs)	68.2	68.2	68.2	68.2	68.2
	Fresh/Waste/Gray Water (gal)	40 / 38 / 35	36 / 22 / 24	36 / 38 / 35	42 / 22 / 24	36 / 35 / 35
	Water Heater (gal)	Instant Tankless				
EXTERIOR 32" LED TV	Furnace (BTUs)	30,000	30,000	30,000	30,000	30,000
	Exterior Storage Capacity (cu. ft.)	55	57.8	35.5	64.5	39.8


# **Interior Decor**



CARBON LINK



CRYSTAL SANDS



KITCHEN COUNTERTOP



DINETTE COUNTERTOP



RESIDENTIAL VINYL FLOORING



HIGH-GLOSS GLAZED MILAN CHERRY



HIGH-GLOSS GLAZED MONTEREY MAPLE

# **Exterior Graphics**



RED VELVET THOS



STARLIGHT THOSE



CABERNET FULL-BODY PAINT



SAPPHIRE FULL-BODY PAINT

# Features

#### **CONSTRUCTION & EXTERIOR**

- Welded Tubular Aluminum Floor
- Welded Tubular Aluminum Roof & Sidewall Cage Construction
- Vacu-Bond Laminated Roof, Walls & Floor with Block Foam Insulation
- Premium One-Piece TPO Roof
- One-Piece Fiberglass Front Cap
- One-Piece Fiberglass Rear Cap (24SA, 24SS, 24ST & 24SV)
- One-Piece Fiberglass Rear Bumper (24SR)
- HD-MAX® Exterior with Graphics Package
- Rotocast Storage Compartments
- Power Patio Awning with Integrated LED Lighting
- Slideout Room Topper Awning(s)
- Roof Ladder (24SA, 24SS, 24ST & 24SV)
- Electric Entry Steps
- Frameless Windows
- 5.000-lb. Trailer Hitch

## **CONSTRUCTION & EXTERIOR OPTION**

- Full-Body Paint Package with Gel Coated Sidewalls
- Electric Stabilizing System (Standard on 24SS)

### **AUTOMOTIVE & COCKPIT**

- Touchscreen AM/FM Dash Radio with CD/DVD Player, Bluetooth® & Back-up Monitor
- Deluxe Heated/Remote Exterior Mirrors
- Wood Dash Applique
- · Swivel, Leatherette Captain's Chairs
- Cockpit Carpet Mat
- Cruise Control
- Tilt Steering Wheel
- Windshield Privacy Curtain
- Fiberglass Running Boards
- Keyless Entry System
- Stainless Steel Wheel Liners
- Valve Stem Extensions on All Wheels

# **AUTOMOTIVE & COCKPIT OPTION**

Side View Camera System

IMPORTANT-PLEASE READ: This brochure reflects product design, fabrication, material, components and specifications at the date of printing, which date is disclosed below. Please visit us online at ThorMotorCoach.com or consult with your selling dealership for the latest in standards, options, specification and technical information. Photographs in the brochure may depict optional equipment or may only be available in certain floor plans. Components, appliances and the chassis may have been manufactured in a calendar year before the vehicle's designated model year. All capacities are approximate. The actual length of the vehicle may differ from that indicated in the brochure due to variances in the manufacturing processes and/or installed components. All dry weights are based on standard model features and do not include optional features or equipment. Component part and appliance manufacturers issue limited warranties covering portions of the vehicle not covered under the limited warranty we issue. Copyright Thor Motor Coach, Inc. © OH 10/01/16

#### INTERIOR

- Rubber Tread Entry Steps with Lighted Step Well
- Residential Vinyl Flooring Throughout
- 80" Interior Ceiling Height
- LED Lighting
- Manual Euro-Skylight
- Ceiling Ducted Air Conditioning System
- Cab-Over Bunk Ladder
- Leatherette Dream Dinette® Booth (24SA & 24SS)
- Leatherette Sofa w/Air Bed & Removable Pedestal Table (24SR)
- Leatherette Sofa Bed & Removable Pedestal Table (24ST & 24SV)
- Pressed Laminate Countertops
- High-Gloss Glazed Cabinetry with Solid Wood Raised Panel Cabinet Doors, Hidden Hinges & Nickel Finish Hardware
- Full Extension Metal Ball-Bearing Drawer Guides
- Window Privacy Roller Shades

#### INTERIOR OPTIONS

- Leatherette Sofa w/Air Bed & Removable Pedestal Table (24SA & 24SS)
- Leatherette Theater Seating with Footrest (24SS & 24ST)
- Single Child Safety Tether in Dinette (24SA & 24SS N/A with Sofa Option)
- Dual Child Safety Tether in Dinette (24SA & 24SS N/A with Sofa Option)

### **KITCHEN**

- Double Door Refrigerator with Stainless Steel Door Inserts
- Protective Cover & Task Lighting Underneath Cabinets
- European 2-Burner Gas Cooktop with Glass Cover
- Convection Microwave Oven Below Cooktop
- Solid Surface Kitchen Countertop & Sink Cover
- Large Stainless Steel Single Bowl Sink & Faucet w/Pull-Down Sprayer
- Waste Basket

# **BEDROOM & BATHROOM**

Denver Mattress® Full Size Bed (24SA)

RVIA Go RVing

- Denver Mattress® Queen Size Bed (24SR & 24SS)
- Two (2) Twin Beds with Upholstered Covers Converts to King Size Bed (24ST & 24SV)
- Shower with Glass Door (24SA, 24SS & 24SV)

YOUR LOCAL THOR MOTOR COACH DEALER

- Shower with Curtain (24SR & 24ST)
- Foot Flush Porcelain Toilet
- Flip-Up Countertop Extension in Bathroom (24SR, 24ST & 24SV)

### **BEDROOM & BATHROOM OPTION**

12-volt Attic Fan with Cover in Bedroom (24SR, 24SS, 24ST & 24SV)

### **ENTERTAINMENT**

- 32" LED TV in Living Area
- 32" LED TV in Bedroom (24SR, 24SS, 24ST & 24SV)
- 24" LED TV in Bedroom (24SA)
- Exterior 32" LED TV on Manual Swivel
- Cable TV Ready
- Digital TV Antenna
- Bluetooth® Coach Radio System w/DVD Player, HDMI Ready, App Control & Exterior Speakers
- Power Charging Center for Electronics

## **ELECTRICAL & PLUMBING**

- Onan® RV QG 3600 LP Generator
- 30-amp Shoreline Power Cord
- Automatic Shoreline-to-Generator Transfer Switch
- Battery Disconnect Switch
- 13,500 BTU Low-Profile Air Conditioner
- Whole Coach Water Filtration System
- Instant Tankless Water Heater
- Enclosed & Heated Holding Tanks (24SR & 24ST)
- Outside Shower
- Black Tank Flush System
- Systems Control Center

# **ELECTRICAL & PLUMBING OPTIONS**

- Onan® RV OD 3200 Diesel Generator
- 13,500 BTU Low-Profile Air Conditioner with Heat Pump IPO Standard Air Conditioner
- Second Auxiliary House Battery
- Holding Tanks with Heat Pads (24SA, 24SS & 24SV)



Made to fit.

thormotorcoach.com/citation-sprinter









